

This is just a reference guide. If you're not sure, please email us images to customerservice@lifttechmarine.com

### Lorenz Style Winch Box



If your winch looks something like this on your boat lift, it takes the Most Common kit.

Found sometimes on the following Lift Brands:

AquaMatic, Beach King, Captains Choice, Custom Portable, Daka, Dock Rite, Great Lakes, Lake Shore, Lakeside, JB Lund-Lund, Max, MetalCraft, Midlander, Newman, Northern Lights, Pier Pleasure, Ratio-Matic, Ridgeline, ShoreMaster, Starr, Vibo, W.O.W.

Part Number Kit-MC

### **Hewitt Winch Box**



If your winch looks like this on your Hewitt boat lift, it takes the Most Common kit with the Hewitt Instruction Guide.

#### Part Number Kit-MC





This is just a reference guide. If you're not sure, please email us images to customerservice@lifttechmarine.com

### **Dutton Lainson**



The Dutton Lainson winches have the number stamped into the side of the winch. This will correspond to the kit you will need.

Part Numbers Include:

Kit-DL1200A

Kit-DL1200B

Kit-DL1500A

Kit-DL1500B

Kit-DL1550

Kit-DL2500/3500

\*The Dutton Lainson winch DLB2500A takes Part Number Kit-DL1500A

\*Only Shorestation PWC 1500A or DLB2500A winches will need the 1062 kit. Part Number Kit-1062



### **Dutton Lainson Chain WInch Boxes**

If your winch looks like this on your boat lift, it will take the Dutton Lainson chain drive kit.

Part Number Kit-DL4000,4500,5500

This kit will fit the following sizes:

CD3500

CD4000

CD4500

CD5500

00000

CD6000


CD7000

\*Unless its on a Bertrand or Easter Township/ Quais - Please call for more information.



This is just a reference guide. If you're not sure, please email us images to customerservice@lifttechmarine.com

### **ShoreMate Winch Box**



If you have a ShoreMate Lift and the winch looks something like this on your boat lift, it takes the Shoremate kit.

Part Number Kit-SM

### Shorestation / Atlas Winch Box



If you have a Shorestation or Atlas Lift and the winch looks something like this on your boat lift, it takes the Shorestation kit.


#### Part Number Kit-SS





This is just a reference guide. If you're not sure, please email us images to customerservice@lifttechmarine.com

### **Harbor Master Winch Box**



If your winch looks something like this on your boat lift, it takes the Harbor Master kit.


Part Number Kit-HM

### NuCraft / Craftlander Winch Box



If you have a NuCraft / Craftlander Lift and the winch looks somthing like this on your boat lift, it takes the Nucraft kit.

#### Part Number Kit-NC





This is just a reference guide. If you're not sure, please email us images to customerservice@lifttechmarine.com

### Porta Dock Winch Box



If you have a Porta Dock Lift and the winch looks somthing like this on your boat lift, it takes the Porta Dock kit.

#### Part Number Kit-PD



## ShoreMaster Whisper Winch Box



If you have a ShoreMaster Lift and the winch looks somthing like this on your boat lift, it takes the Whisper kit.

#### Part Number Kit-WW





This is just a reference guide. If you're not sure, please email us images to customerservice@lifttechmarine.com

### **Summit Winch Box**



If you have a Summit Lift and the winch looks something like this on your boat lift, it takes the Summit kit.

Part Number Kit-SU

### **RGC Winch Box**



If you have a RGC Lift and the winch looks something like this on your boat lift, it takes the RGC kit.

#### Part Number Kit-RGC





This is just a reference guide. If you're not sure, please email us images to customerservice@lifttechmarine.com

### LSP (Lake Shore Products) Winch Box



Blue Drum

If you have an LSP Lift, there are three different installation kits available. The kit depends on the drum's color (blue, red, or black) inside the winch. The drum is the part the cable from the lift wraps around.

Part Numbers:

Kit-Blue Drum is for a Blue Drum Kit-Red Drum is for a Red Drum Kit-MC is for a Black Drum

Newer LSP winch boxes will have a black drum. Like the picture below.



High and Dry Winch Box



If you have a High and Dry Lift and the winch looks something like this on your boat lift, it takes the High and Dry kit.

Part Number Kit-H&D



This is just a reference guide. If you're not sure, please email us images to customerservice@lifttechmarine.com

### Feighner Winch Box



If you have a Feighner Lift and the winch looks something like this on your boat lift, it takes the Feighner kit.

Part Number Kit-Feighner

### **Shelby Winch Box**



If your winch looks like this on your boat lift, look at the name on the winch. If it says Shelby, it will take the Shelby kit.

Part Number Kit-SHLB